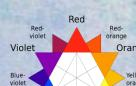
YEAR 9 ART & DESIGN



Year 9: Natural Forms

Tasks: Skills: Copies of artists references.

Use pencil, pen, colouring crayons to make a copy of the artist references. Shading watercolour



Green

Blue

Bluegreen

Task: Knowledge and understanding

Learn colour theory rules complementary colours and tertiary colours.











Giorgia O'Keeffe Lucy Arnold Bauhaus Art Deco WIlliam Morris



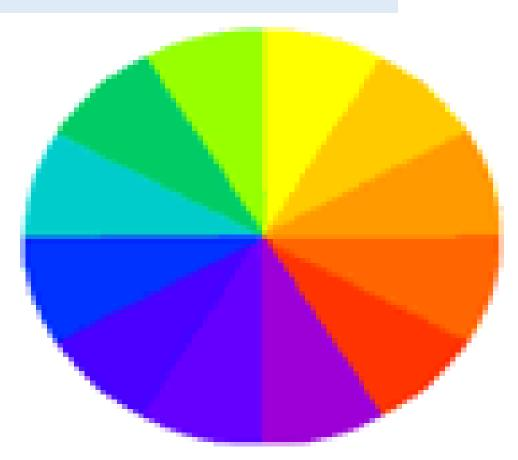
Key words: Tone Shape Form Colour Pattern Texture Line Composition Develop Motif Repeat

Tasks: Knowledge and understanding. Research on artists: Produce a double page spread in your sketchbook or an A4 word/publisher document.

- Georgia O'Keeffe
- William Morris
- The Arts and Crafts Movement
- Art Nouveau
- Art Deco
- Bauhaus
- Michael Mew(contemporary artist)
- Pictures
- Facts
- Dates
- Size/scale
- Materials /media used
- Link with key words
- Question /opinions
- The most important bit of the art work?

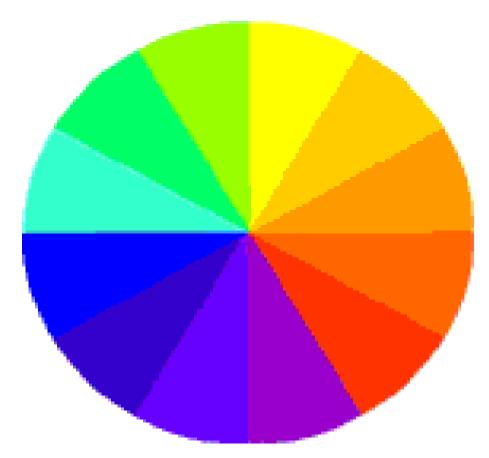
Knowledge and understanding: Complementary Colours

- Complementary colours are opposite on the colour wheel.
- Blue & Orange.
- Purple & Yellow.
- Red & Green.



Knowledge and understanding: Tertiary Colours.

- These are : 1 primary colour + 1 secondary colour.
- Yellow & Orange.
- Red & Orange.
- Blue & Green.
- Yellow & Green.
- They are placed next to each other on the colour wheel.




William Morris 1834-1896: Arts and Crafts Movement.



Georgia O'Keeffe: Copying task. Copying Task. Use pencil crayons watercolours.




Art Deco: Copying Task: Use pencil, pencil crayon watercolours to recreate the Art Deco stained glass window.



Copying task : Contemporary Artist Michael Mew .Copy an example of the artists work using pencil, pencil crayon and watercolour paints.





Copying Task: Bauhaus: Recreate these Bauhaus textile designs using pencil crayons and or watercolours. Ask the teacher for watercolour paper.







